MAX Lab

Your Personal SMART Report

Insightful
 Engaging
 Actionable

Max Health Check 1

Booking ID -

Collection Date-

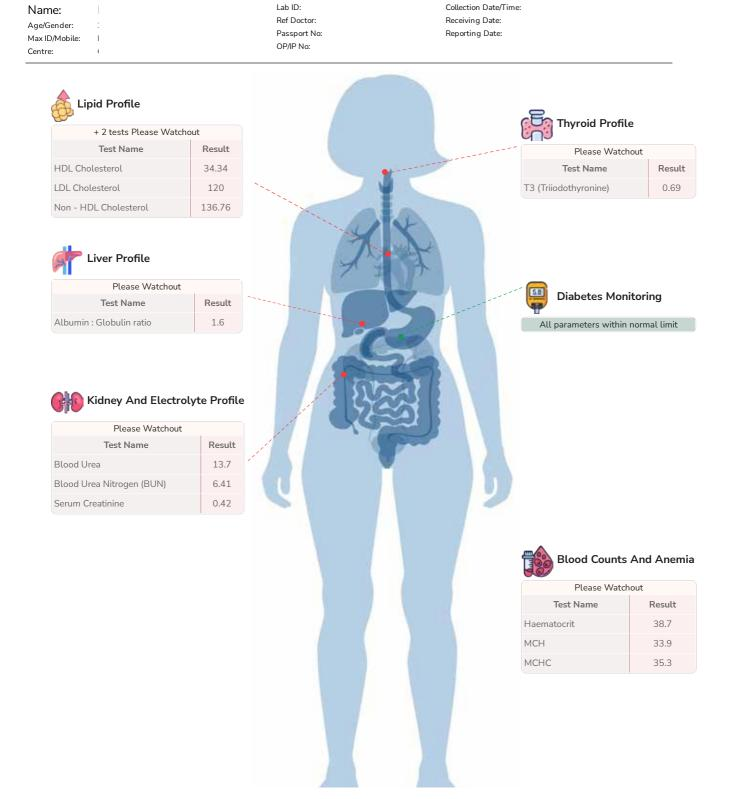
Reporting Date -

🕓 👁 7982 100 200 | 🌐 www.maxlab.co.in | 🖂 feedback@maxlab.co.in



Your Health Summary

B2B7278926



Max Lab Limited (A Wholly Owned Subsidiary of Max Healthcare Institute Ltd.)

Max Super Speciality Hospital, Saket (West Block), 1, Press Enclave Road, Saket, New Delhi - 110 017, Phone: +91-11-6611 5050 (CIN No.: U85100DL2021PLC381826)

🕻 Helpline No. 7982 100 200 🌐 www.maxlab.co.in 🛛 🔤 feedback@maxlab.co.in



Report Summary



B2B7278926

Name:Lab ID:Collection Date/Time:Age/Gender:Ref Doctor:Receiving Date:Max ID/Mobile:Passport No:Reporting Date:Centre:OP/IP No:Centre:

Profile Summary

C: NORMAL	BORDERLINE			ABNC	RMAL	
Blood Clotting, Diabetes Monitoring	Blood Counts And Ane Thyroid Profile, Kidne			Lipid Profile		
	 Normal (N) 	Low (L)	Bord	erline (BL)	● High (H)	No Ref Range

BLOOD COUNTS AND ANEMIA

Haematocrit 38.7 % 40-50 Total Leukocyte Count 6.1 10~9/L 4-10 RBC count 4.02 10~12/L 3.8-4.8 MCV 96.1 fL 83-101 MCH 33.9 pg 27-32 MCHC 35.3 g/dl 31.5-34.5 RDW 13.6 % 40-80 Neutrophils 59 % 40-80 Lymphocytes 34 % 20-40 Monocytes 06 % 2-10	Test Name
• RBC count 4.02 10~12/L 3.8-4.8 • MCV 96.1 fL 83-101 • MCH 33.9 pg 27-32 • MCHC 35.3 g/dl 31.5-34.5 • RDW 13.6 % 11.5-14.5 • Neutrophils 59 % 40-80 • Lymphocytes 34 % 20-40 • Monocytes 06 % 2-10	Haematocrit
MCV96.1fL83-101MCH33.9pg27-32MCHC35.3g/dl31.5-34.5RDW13.6%11.5-14.5Neutrophils59%40-80Lymphocytes34%20-40Monocytes06%2-10	Total Leukocyte Count
• MCH93.9pg27-32• MCHC35.3g/dt31.5-34.5• RDW13.6%11.5-14.5• Neutrophils59%40-80• Lymphocytes34%20-40• Monocytes06%2-10	RBC count
MCHC 35.3 g/dl 31.5-34.5 RDW 13.6 % 11.5-14.5 Neutrophils 59 % 40-80 Lymphocytes 34 % 20-40 Monocytes 06 % 2-10	MCV
• RDW 13.6 % 11.5-14.5 • Neutrophils 59 % 40-80 • Lymphocytes 34 % 20-40 • Monocytes 06 % 2-10	• мсн
Neutrophils 59 % 40-80 Lymphocytes 34 % 20-40 Monocytes 06 % 2-10	• мснс
Lymphocytes 34 % 20-40 Monocytes 06 % 2-10	RDW
• Monocytes 06 % 2-10	Neutrophils
	Lymphocytes
Eosinophils 01 % 1-6	Monocytes
	Eosinophils
Basophils 00 % 0-2	Basophils
Abs. Neutrophil Count 3.6 10~9/L 2-7	Abs. Neutrophil Count
• Abs. Lymphocyte Count 2.1 10~9/L 1-3	Abs. Lymphocyte Count
Abs. Monocyte Count 0.37 10~9/L 0.2-1	Abs. Monocyte Count
Abs. Eosinophil Count 0.06 10~9/L 0.02-0.5	Abs. Eosinophil Count
Haemoglobin 13.6 g/dl 12-15	Haemoglobin

➢ BLOOD CLOTTING

Test Name	Result	Unit	Range
Platelet Count	204	10~9/L	150-410
MPV	10.1	fl	7.8-11.2

DIABETES MONITORING

Test Name	Result	Unit	Range
 Blood Sugar (Fasting) 	89.4	mg/dL	74-99

Max Lab Limited (A Wholly Owned Subsidiary of Max Healthcare Institute Ltd.)

Max Super Speciality Hospital, Saket (West Block), 1, Press Enclave Road, Saket, New Delhi - 110 017, Phone: +91-11-6611 5050 (CIN No.: U85100DL2021PLC381826)

🕻 Helpline No. 7982 100 200 🌐 www.maxlab.co.in 🛛 🔤 feedback@maxlab.co.in



Report Summary

Name: Age/Gender: Max ID/Mobile: Centre: Lab ID: Ref Doctor: Passport No: OP/IP No:



B2B7278926

Collection Date/Time: Receiving Date: Reporting Date:



LIPID PROFILE

Test Name	Result	Unit	Range
HDL Cholesterol	34.34	mg/dL	>40
LDL Cholesterol	120	mg/dL	0-100
Triglycerides	116.5	mg/dL	< 150
VLDL	23.3	mg/dL	0-30
Non - HDL Cholesterol	136.76	mg/dL	0-130
HDL : LDL ratio	0.29	Ratio	0.3-0.4
Total Cholesterol : HDL ratio	5.0		0-4.9
Total Cholesterol	171.1	mg/dL	< 200

🛉 LIVER PROFILE

Test Name	Result	Unit	Range
Albumin : Globulin ratio	1.6		1.2-1.5
Total Bilirubin	0.60	mg/dL	0.3-1.2
 Direct Bilirubin 	0.14	mg/dL	0-0.2
Indirect Bilirubin	0.46	mg/dL	0.1-1
SGOT (AST)	21.94	U/L	0-35
SGPT (ALT)	16.25	U/L	0-35
AST / ALT Ratio	1.35	Ratio	
● ALP	44.91	U/L	30-120
● GGT	13.7	U/L	7-50
Protein (Total)	6.71	g/dL	6.6-8.3
Albumin	4.1	g/dL	3.5-5.2
Globulin	2.6	g/dl	2.3-3.5

Max Lab Limited (A Wholly Owned Subsidiary of Max Healthcare Institute Ltd.)

Max Super Speciality Hospital, Saket (West Block), 1, Press Enclave Road, Saket, New Delhi - 110 017, Phone: +91-11-6611 5050 (CIN No.: U85100DL2021PLC381826)

🕻 Helpline No. 7982 100 200 🌐 www.maxlab.co.in 🛛 🔤 feedback@maxlab.co.in



Report Summary



B2B7278926

Name: Age/Gender: Max ID/Mobile: Centre:

Lab ID:
Ref Doctor:
Passport No:
OP/IP No:

Collection Date/Tim Receiving Date: Reporting Date:

👘 THYROID PROFILE

Test Name	Result	Unit	Range
T3 (Triiodothyronine)	0.69	ng/mL	0.87-1.78
T4 (Thyroxine)	11.35	µg/dL	5.93-13.29
● TSH	2.89	uIU/ml	0.34-5.6

KIDNEY AND ELECTROLYTE PROFILE

Test Name	Result	Unit	Range
🗧 Blood Urea	13.7	mg/dL	17-43
Blood Urea Nitrogen (BUN)	6.41		7.9-20.1
Serum Creatinine	0.42	mg/dL	0.6-1.1
BUN : Creatinine ratio	15.26	Ratio	12-20
Uric Acid	3.98	mg/dL	2.6-6
Calcium	8.97	mg/dL	8.8-10.6
Sodium	139.4	mmol/L	136-146
Potassium	4.21	mmol/L	3.5-5.1
Chloride	102.28	mmol/L	101-109
Phosphorus	3.15	mg/dL	2.5-4.5

Max Lab Limited (A Wholly Owned Subsidiary of Max Healthcare Institute Ltd.)

Max Super Speciality Hospital, Saket (West Block), 1, Press Enclave Road, Saket, New Delhi - 110 017, Phone: +91-11-6611 5050 (CIN No.: U85100DL2021PLC381826)

🕻 Helpline No. 7982 100 200 🌐 www.maxlab.co.in 🛛 🔤 feedback@maxlab.co.in



Blood Counts And Anemia

Name: Age/Gender: Max ID/Mobile: Centre:

Lab ID. Ref Doctor Passport No: OP/IP No:

Collection Date/Time: Receiving Date: Reporting Date:

B2B7278926



NORMAL ●

Constituents of your blood

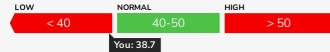
CBC is a group of blood tests that evaluates the cells circulating in blood, including RBC,WBC and platelets. CBC can detect a variety of diseases like anaemia, infections and blood cancers.

LOW •



Haematocrit: 38.7% METHOD: CALCULATED

Haematocrit means how much of your blood is made up of RBCs. Haematocrit is sometimes also called PCV (Packed Cell Volume).





This test indicates the size of RBCs. Healthy RBCs are neither too large nor too small.



Differential leukocyte count

There are three types of granulocytes: neutrophils, eosinophils, basophils. They are the first line of defence - they fight bacterial infections and allergies.

Total Leukocyte Count: 6.1 10~9/L

METHOD: ELECTRICAL IMPEDANCE

Leukocyte is another name for WBC (white blood cell). WBCs are your body's 'defense department' - they respond NORMAL immediately to infections by visiting the affected site(s) in your body. Too many WBCs might be because of some infection and too few WBCs also indicates some other problems in your body.



Max Lab Limited (A Wholly Ow ned Subs idiary of Max Healthcare Institute Ltd.)

Max Super Speciality Hospital, Saket (West Block), 1, Press Enclave Road, Saket, New Delhi - 110 017, Phone: +91-11-6611 5050 (CIN No.: U85100DL2021PLC381826)

🕻 Helpline No. 7982 100 200 🌐 www.maxlab.co.in 🛛 🔤 feedback@maxlab.co.in



Blood Counts And Anemia

Name:	Lab ID:	Collection Date/Time:	
Age/Gender:	Ref Doctor:	Receiving Date:	GOE
Max ID/Mobile:	Passport No:	Reporting Date:	a Qil
Centre:	ile: OP/IP No:		

RBC count: 4.02 10~12/L

METHOD: ELECTRICAL IMPEDANCE

< 3.8

MCHC: 35.3 g/dl

IOW

RBCs count indicates anemia.

Haemoglobin: 13.6 g/dl

NORMAL ●

METHOD: MODIFIED CYANMETHEMOGLOBIN

Hemoglobin is present in the Red Blood Cells and it carries oxygen to the tissues. If Hb is less it causes anemia. Anemia because of low hemoglobin and is more common in women. Decrease in haemoglobin results in Anaemia. WBC are often raised in infections.



METHOD: CALCULATED

MCH level refers to the average amount of hemoglobin found in the red blood cells in the body.



RDW

About

High RDW (Red cell Distribution Width) indicates that your RBCs are of variable sizes. If your RBCs are smaller than standard size or if your RBCs are bigger than normal size, in both cases, your RDW will come high. This test will help to know the type and reason for anemia. A high RDW could mean nutrient deficiencies.

RDW-CV and RDW-SD are two different values to understand RBCs size variation.

RDW: 13.6%

METHOD: CALCULATED

Red cell Distribution Width-Coefficient of Variation.

IOW NORMAI HIGH > 14.5 < 11 5 You: 13.6

Max Lab Limited (A Wholly Owned Subs idiary of Max Healthcare Institute Ltd.)

Max Super Speciality Hospital, Saket (West Block), 1, Press Enclave Road, Saket, New Delhi - 110 017, Phone: +91-11-6611 5050 (CIN No.: U85100DL2021PLC381826)

🕻 Helpline No. 7982 100 200 🌐 www.maxlab.co.in 🛛 🔤 feedback@maxlab.co.in

Conditions of Reporting: 1. The tests are carried out in the lab with the presumption that the specimen belongs to the patient name as identified in the bill/test request form. 2. The test results relate specifically to the sample received in the lab and are presumed to have been generated and transported per specific instructions given by the physicians/laboratory. 3. The reported results are for the information and interpretation by the referring doctor only. 4. Some tests are referred to other laboratories to provide a wider test menu to the customer. 5. Max Healthcare shall in no event be liable for accidental damages loss, or destruction of specimen which is not attributable to any direct and mala fide act or omission of Max Healthcare or its employees. Liability of Max Healthcare for deficiency of services, or other errors and omissions shall be limited to fee paid by the patient for the relevant laboratory services.

METHOD: CALCULATED This is the average concentration of hemoglobin in your red blood cells. Low value means hemoglobin is present in a lesser

B2B7278926

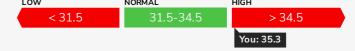
The number of red blood cells in 1 microlitre of your blood. Low

3.8-4.8

You: 4.02

NORMAI

amount within your RBCs. LOW NORMAL HIGH





HIGH

> 4 8

HIGH •

NORMAL

NORMAL ●



Name:

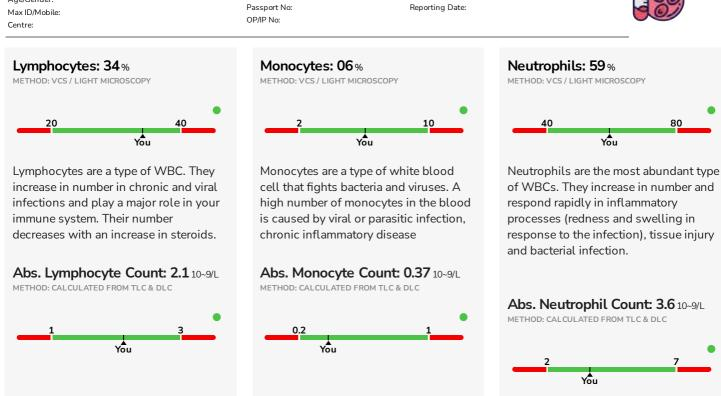
Age/Gender:

Blood Counts And Anemia

Lab ID.

Ref Doctor

B2B7278926



Eosinophils: 01%

METHOD: VCS / LIGHT MICROSCOPY



Eosinophils are white blood cells that fight infection. An allergic reaction, or cancers are most common causes of this disorder. Increased amounts of eosinophils can be present in your blood or tissues at the area of infection.

Abs. Eosinophil Count: 0.06 10~9/L

METHOD: CALCULATED FROM TLC & DLC



Basophils: 00% METHOD: VCS / LIGHT MICROSCOPY

Collection Date/Time

Receiving Date:



Basophils are WBC that release enzymes to fight harmful bacteria and germs, involved in allergic reactions, help to trigger inflammation and prevent blood clotting.

Max Lab Limited (A Wholly Owned Subsidiary of Max Healthcare Institute Ltd.)

Max Super Speciality Hospital, Saket (West Block), 1, Press Enclave Road, Saket, New Delhi - 110 017, Phone: +91-11-6611 5050 (CIN No.: U85100DL2021PLC381826)

🕻 Helpline No. 7982 100 200 🌐 www.maxlab.co.in 🛛 🔤 feedback@maxlab.co.in



Blood Counts And Anemia

Name: Age/Gender: Max ID/Mobile: Centre: Lab ID: Ref Doctor: Passport No: OP/IP No: Collection Date/Time: Receiving Date: Reporting Date:

B2B7278926



Did you know?

If any of your tests are abnormal, it does not confirm a medical problem. There are several factors like diet, lifestyle, women's menstrual cycle, medications, etc. Consult your doctor to know more.

Dr Rashika Chand MBBS, M.D. (Pathology) UK MCI No. – 3951

Max Lab Limited (A Wholly Owned Subsidiary of Max Healthcare Institute Ltd.)

Max Super Speciality Hospital, Saket (West Block), 1, Press Enclave Road, Saket, New Delhi - 110 017, Phone: +91-11-6611 5050 (CIN No.: U85100DL2021PLC381826)

🕻 Helpline No. 7982 100 200 🌐 www.maxlab.co.in 🛛 🔤 feedback@maxlab.co.in



B2B7278926

Blood Clotting

Name: Age/Gender: Max ID/Mobile: Centre: Lab ID: Ref Doctor: Passport No: OP/IP No: Collection Date/Time: Receiving Date: Reporting Date:



About Blood Coagulation

A Blood clot is a gel-like collection of blood. When formed on external injury, it seals your wounds and prevents excess blood loss. Blood coagulation(formation of blood clot) is a complex bioprocess involving many factors. Imbalance of these clotting factors causes bleeding problems. Both too little blood clotting and excessive blood clotting are health problems.

Your results

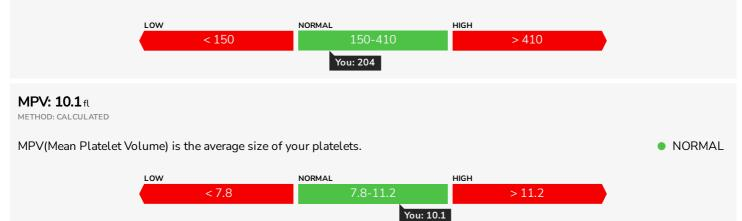
Platelet Profile

Platelets, which are tiny cells in your blood, have a very important role in blood coagulation. Whenever you get a cut or bleed, platelets stick together to form a blood clot.

Platelet Count: 204 10~9/L

METHOD: ELECTRICAL IMPEDANCE

Platelets may be reduced by intake of few medicines, infections like Dengue and other disorders.



Max Lab Limited (A Wholly Owned Subsidiary of Max Healthcare Institute Ltd.)

Max Super Speciality Hospital, Saket (West Block), 1, Press Enclave Road, Saket, New Delhi - 110 017, Phone: +91-11-6611 5050 (CIN No.: U85100DL2021PLC381826)

🕻 Helpline No. 7982 100 200 🌐 www.maxlab.co.in 🛛 🔤 feedback@maxlab.co.in



Blood Clotting

Name: Age/Gender: Max ID/Mobile: Centre: Lab ID: Ref Doctor: Passport No: OP/IP No:

B2B7278926

·×

Did you know



A blood clot formed inside your blood vessels is very serious and can even cause a heart attack.

This profile is done to:



Collection Date/Time

Receiving Date:

Reporting Date:

Diagnose bleeding problems-If you bleed a lot after cuts or you get significant easy bruising. If your nose bleeds or if your bleeding from gums take more than normal time to stop.



Check your risk of developing blood clots inside your body- blood clots formed inside your blood vessels can block your vessels.

Check proper functioning of your liver-Normal levels of clotting factors means your liver is producing them properly.



Dr Rashika Chand MBBS, M.D. (Pathology) UK MCI No. – 3951

Max Lab Limited (A Wholly Owned Subsidiary of Max Healthcare Institute Ltd.)

Max Super Speciality Hospital, Saket (West Block), 1, Press Enclave Road, Saket, New Delhi - 110 017, Phone: +91-11-6611 5050 (CIN No.: U85100DL2021PLC381826)

🕻 Helpline No. 7982 100 200 🌐 www.maxlab.co.in 🛛 🔤 feedback@maxlab.co.in



Diabetes Monitoring

Name: Age/Gender: Max ID/Mobile: Centre: Lab ID: Ref Doctor: Passport No: OP/IP No: Collection Date/Time: Receiving Date: Reporting Date:

B2B7278926



NORMAL

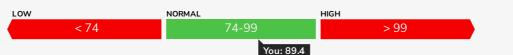
About Diabetes Panel

Diabetes panel is used to check how much glucose/ sugar is there in your blood. High level of Glucose levels beyond standard levels increases chances of Diabetes.

Your Results

Blood Sugar (Fasting): 89.4 mg/dL


It is measured as Glucose. Glucose is derived from carbohydrates in the diet (grains, starchy vegetables, and legumes). It is a source of energy. Pathologically increases in Shock, Burns, Diabetes Mellitus, Gigantism, Acromegaly, Pancreatic disease etc.



Some lifestyle changes can help keep your blood sugar levels in control



Importance of test



Out of 10 Indians who already have diabetes, 5 of them *don't even know* that they have diabetes.

Diabetes Myths



Does diabetes happen ONLY because of sugar? No. If you don't eat sugar or sweets, but still eat a lot of unhealthy foods, you can gain too much weight. That can also lead to diabetes.

Max Lab Limited (A Wholly Owned Subsidiary of Max Healthcare Institute Ltd.)

Max Super Speciality Hospital, Saket (West Block), 1, Press Enclave Road, Saket, New Delhi - 110 017, Phone: +91-11-6611 5050 (CIN No.: U85100DL2021PLC381826)

🕻 Helpline No. 7982 100 200 🌐 www.maxlab.co.in 🛛 🔤 feedback@maxlab.co.in



Diabetes Monitoring

Name: Age/Gender: Max ID/Mobile: Centre:



Dr Rashika Chand MBBS, M.D. (Pathology) UK MCI No. – 3951 Lab ID: Ref Doctor: Passport No: OP/IP No:



B2B7278926

Collection Date/Time:
Receiving Date:
Reporting Date:



Max Lab Limited (A Wholly Owned Subsidiary of Max Healthcare Institute Ltd.)

Max Super Speciality Hospital, Saket (West Block), 1, Press Enclave Road, Saket, New Delhi - 110 017, Phone: +91-11-6611 5050 (CIN No.: U85100DL2021PLC381826)

🕻 Helpline No. 7982 100 200 🌐 www.maxlab.co.in 🛛 🔤 feedback@maxlab.co.in



Lipid Profile

Name: Age/Gender: Max ID/Mobile: Centre: Lab ID: Ref Doctor: Passport No: OP/IP No: Collection Date/Time: Receiving Date: Reporting Date:

B2B7278926

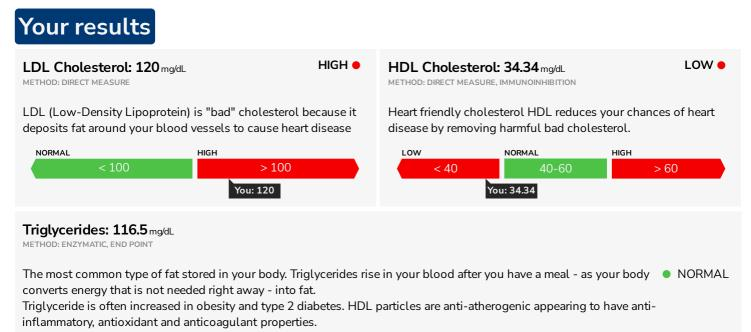


About Lipid Profile

Lipids are ubiquitous in body tissues and have an important role in virtually all aspects of life – serving as hormones, aiding in digestion, providing energy storage and metabolic fuels, acting as functional and structural components of cell membranes.

A complete lipid profile is done to determine whether your cholesterol is high and to estimate your risk of heart attacks and other forms of heart disease and diseases of the blood vessels

If your results show that your cholesterol level is high, you might be able to lower your cholesterol with lifestyle changes, such as quitting smoking, exercising and eating a healthy non fatty diet. If lifestyle changes aren't enough, a visit to your doctor and cholesterol-lowering medications will help.



 NORMAL
 BORDERLINE
 HIGH
 VERY HIGH

 < 100</td>
 100 - 150
 150 - 500
 > 500

 You: 116
 You: 116
 You: 116
 You > 100

Max Lab Limited (A Wholly Owned Subsidiary of Max Healthcare Institute Ltd.)

Max Super Speciality Hospital, Saket (West Block), 1, Press Enclave Road, Saket, New Delhi - 110 017, Phone: +91-11-6611 5050 (CIN No.: U85100DL2021PLC381826)

🕻 Helpline No. 7982 100 200 🌐 www.maxlab.co.in 🛛 🔤 feedback@maxlab.co.in



B2B7278926

NORMAL

Lipid Profile

 Name:
 Lab ID:
 Collection Date/Time:

 Age/Gender:
 Ref Doctor:
 Receiving Date:

 Max ID/Mobile:
 Passport No:
 Reporting Date:

 Centre:
 OP/IP No:
 OP/IP No:

VLDL is made by your liver and is used to carry triglycerides to your tissues.



Non - HDL Cholesterol: 136.76 mg/dL

METHOD: CALCULATED

Non-HDL cholesterol is basically your HDL number subtracted from your total cholesterol number. So, in other words, **HIGH** it's all the "bad" types of cholesterol. Ideally, you want this number to be lower rather than higher.



Ratios

About

Ratios are calculated to check the amount of good lipids as compared to bad lipids in the body. In a healthy person, good lipids should be greater than bad lipids. As per latest research, ratios are better predictors of heart disease risk as compared to individual biomarkers like LDL.

Total Cholestero	HDL ratio: 5.0	HIGH •	HDL:LDL	ratio: 0.29 Ratio	LOW •
Higher the cholesterol:HDL ratio, worse it is for your heart. The ideal cholesterol:HDL ratio is 3.5. You should aim to keep your ratio below 5.		This is the hdl considered go	l to ldl ratio. A ratio bet ood.	ween 0.3 and 0.4 is	
NORMAL	HIGH		LOW	NORMAL	HIGH



Max Lab Limited (A Wholly Owned Subsidiary of Max Healthcare Institute Ltd.)

Max Super Speciality Hospital, Saket (West Block), 1, Press Enclave Road, Saket, New Delhi - 110 017, Phone: +91-11-6611 5050 (CIN No.: U85100DL2021PLC381826)

🕻 Helpline No. 7982 100 200 🌐 www.maxlab.co.in 🛛 🔤 feedback@maxlab.co.in



B2B7278926

Lipid Profile

Name: Age/Gender: Max ID/Mobile: Centre: Lab ID: Ref Doctor: Passport No: OP/IP No: Collection Date/Time: Receiving Date: Reporting Date:



Total Cholesterol: 171.1 mg/dL

METHOD: CHOLESTEROL OXIDASE, ESTERASE, PEROXIDASE

High cholesterol is bad for your heart, as high cholesterol combines with other substances to form plaque, which • NORMAL causes obstruction in the arteries (vessels that carry oxygen-rich blood from heart to all the parts of your body).



Risk Factors

Heart diseases are the leading cause of death in India. It's vital to take preventive measures and get your lipid profile checked regularly.

What are the chances that you might get heart disease? The answer depends on something called *risk factors*. More risk factors means more chances of heart disease. Some risk factors are outside your control and some are in your control.

Factors outside your control



People older than age 65 are more prone to heart diseases. Additionally, men are more prone than women.



If your family has heart disease, you are also at risk. Indians have a genetic tendency to accumulate fat in the belly.

Factors in your control



High BP (blood pressure) increases the load on your heart. BP can be controlled to reduce the risk.



In case you are overweight, reducing your weight helps reduce your cholesterol.



Regular exercise keeps the heart healthy. It should be moderate to vigorous physical activity.



Diabetes patients also risk having heart disease because high blood glucose over a long period of time damages the blood vessels and nerves in your body.

Max Lab Limited (A Wholly Owned Subsidiary of Max Healthcare Institute Ltd.)

Max Super Speciality Hospital, Saket (West Block), 1, Press Enclave Road, Saket, New Delhi - 110 017, Phone: +91-11-6611 5050 (CIN No.: U85100DL2021PLC381826)

🕻 Helpline No. 7982 100 200 🛛 🜐 www.maxlab.co.in 🛛 🔤 feedback@maxlab.co.in



Lipid Profile

Name: Age/Gender: Max ID/Mobile: Centre:



Dr Rashika Chand MBBS, M.D. (Pathology) UK MCI No. – 3951 Lab ID: Ref Doctor: Passport No: OP/IP No:



Collection Date/Time: Receiving Date: Reporting Date:



Max Lab Limited (A Wholly Owned Subsidiary of Max Healthcare Institute Ltd.)

Max Super Speciality Hospital, Saket (West Block), 1, Press Enclave Road, Saket, New Delhi - 110 017, Phone: +91-11-6611 5050 (CIN No.: U85100DL2021PLC381826)

🕻 Helpline No. 7982 100 200 🌐 www.maxlab.co.in 🛛 🔤 feedback@maxlab.co.in



B2B7278926

Liver Profile

Name: Age/Gender: Max ID/Mobile: Centre: Lab ID: Ref Doctor: Passport No: OP/IP No: Collection Date/Time: Receiving Date: Reporting Date:



Liver Function Tests

The liver plays an important role in the metabolism, digestion, detoxification, synthesis, storage and elimination of substances from the body.

Bilirubin (Total and Direct) is increased in Hepatocellular damage, hepatic biliary tree obstruction, haemolytic disease and neonatal physiological jaundice.

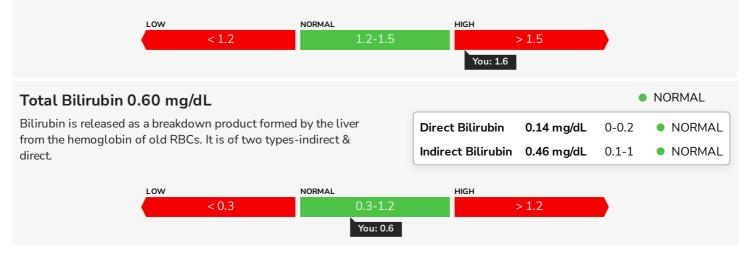
SGOT/ AST and SGPT/ ALT Increased in viral hepatitis, liver cell injury of any cause, and drug induced injury to liver.

Your results

Albumin : Globulin ratio: 1.6

METHOD: CALCULATED

Sometimes abbreviated as A/G ratio, this is simply the amount of albumin divided by the amount of globulin.



Enzymes

About

Enzymes found in your liver are responsible for various processes that maintain body functions. These enzymes are leaked into your blood when your liver suffers damage.

Max Lab Limited (A Wholly Owned Subsidiary of Max Healthcare Institute Ltd.)

Max Super Speciality Hospital, Saket (West Block), 1, Press Enclave Road, Saket, New Delhi - 110 017, Phone: +91-11-6611 5050 (CIN No.: U85100DL2021PLC381826)

🕻 Helpline No. 7982 100 200 🌐 www.maxlab.co.in 🛛 🔤 feedback@maxlab.co.in



Liver Profile



B2B7278926

Name:	Lab ID:	Collection Date/Time:	
Age/Gender:	Ref Doctor:	Receiving Date:	4
Max ID/Mobile:	Passport No:	Reporting Date:	
Centre:	OP/IP No:		

SGOT (AST): 21.94 U/L

NORMAL ●

METHOD: ENZYMATIC RATE USING MDH

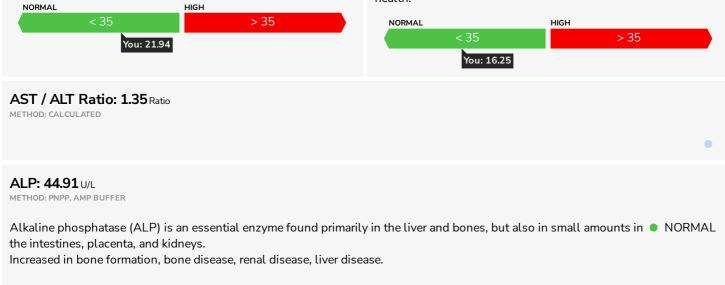
AST is an enzyme your liver makes. Other organs, like your heart, kidneys, brain, and muscles, also make smaller amounts. AST is also called SGOT (serum glutamic-oxaloacetic transaminase). Normally, AST levels in your blood are low. When your liver is damaged, it puts more AST into your blood, and your levels rise.



SGPT is mostly concentrated in your liver and is a vital indicator of your liver's health.

NORMAL ●

It is also called alanine aminotransferase. Serum ALT level, serum AST (aspartate transaminase) level, and their ratio (AST/ALT ratio) are commonly measured as biomarkers for liver health.





Max Lab Limited (A Wholly Owned Subsidiary of Max Healthcare Institute Ltd.)

Max Super Speciality Hospital, Saket (West Block), 1, Press Enclave Road, Saket, New Delhi - 110 017, Phone: +91-11-6611 5050 (CIN No.: U85100DL2021PLC381826)

🕻 Helpline No. 7982 100 200 🌐 www.maxlab.co.in 🛛 🔤 feedback@maxlab.co.in



B2B7278926

Liver Profile

Collection Date/Time: Receiving Date: Reporting Date:



Age/Gender: Max ID/Mobile: Centre:

Name:

GGT: 13.7 U/L

METHOD: ENZYMATIC RATE

GGT (Gamma-Glutamyl Transferase) is the most sensitive enzyme of your liver.• NORMALIt rises whenever there is an obstruction in the passage between your liver and intestine.• NORMALRegular alcohol drinking increases GGT levels.• ORMAL

Lab ID.

Ref Doctor:

Passport No:

OP/IP No:



Protein (Total): 6.71 g/dL

METHOD: BIURET

Proteins help in your overall growth and development and also transport important substances through your blood. • NORMAL



Albumin is the most abundant circulating protein found in plasma. It represents half of the total protein content. It plays an important role in the transport of important substances like vitamins, hormones, etc. It also helps in the fat metabolism in the body. The globulin is a group of proteins made by the immune system in your liver. It plays an important role in liver function, blood clotting and fighting infection.



Max Lab Limited (A Wholly Owned Subsidiary of Max Healthcare Institute Ltd.)

Max Super Speciality Hospital, Saket (West Block), 1, Press Enclave Road, Saket, New Delhi - 110 017, Phone: +91-11-6611 5050 (CIN No.: U85100DL2021PLC381826)

🕻 Helpline No. 7982 100 200 🌐 www.maxlab.co.in 🛛 🔤 feedback@maxlab.co.in



Liver Profile

Name: Age/Gender: Max ID/Mobile: Centre: Lab ID: Ref Doctor: Passport No: OP/IP No:





Tips



Exercising regularly uses triglycerides as fuel and keeps your liver healthy.



Avoid excess alcohol Alcoholic beverages destroy and scar your liver cells.



B2B7278926

Olive oil is an excellent choice. It accumulates less fat in your liver.

10%

Dr Rashika Chand MBBS, M.D. (Pathology) UK MCI No. – 3951



beverages destroy our liver cells.

Max Lab Limited (A Wholly Owned Subsidiary of Max Healthcare Institute Ltd.)

Max Super Speciality Hospital, Saket (West Block), 1, Press Enclave Road, Saket, New Delhi - 110 017, Phone: +91-11-6611 5050 (CIN No.: U85100DL2021PLC381826)

🕻 Helpline No. 7982 100 200 🌐 www.maxlab.co.in 🛛 🔤 feedback@maxlab.co.in



Thyroid Profile

Name: Age/Gender: Max ID/Mobile: Centre: Lab ID: Ref Doctor: Passport No: OP/IP No: Collection Date/Time: Receiving Date: Reporting Date:



LOW

NORMAL

About Thyroid Profile

It is a group of tests that helps to evaluate the functioning of thyroid gland and to help diagnose the disorders of thyroid.

These tests measure the levels of thyroid hormones such as freeT₃, freeT₄ and TSH in the blood.

Hypothyroidism is a condition having low Free T3, Free T4 levels and increased TSH levels while Hyperthyroidism is a condition having increased levels of free T₃, Free T₄ and decreased levels of TSH.

Foods to eat in hypothyroidism



Eggs,Meat,Fish,Vegetables,Fruits including all meats, including lamb, beef, chicken, etc.



Gluten-free grains and seeds: rice, quinoa, chia seeds, and flax seeds



Fruits: including bananas, oranges, tomatoes..

B2B7278926



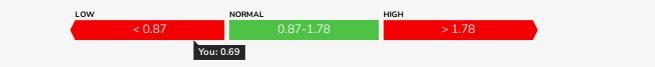
Dairy: all dairy products, including milk, cheese, yogurt, etc.

Your Results

T3 (Triiodothyronine) 0.69 ng/mL

T3(Triiodothyronine) is an active hormone secreted by Thyroid gland. Like T4, this is also present in the body in bound (attached) and free form.

High level: Hyperfunction of Thyroid gland

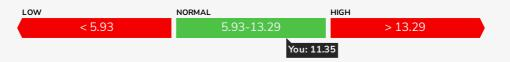


T4 (Thyroxine) 11.35 μ g/dL

T4(Thyroxine) is the prohormone secreted by Thyroid gland, broken down in the tissues to form T3 as needed. in the body in

bound (attached) and free form.

Since T4 is converted into T3, measuring free T4 is very important, as the changes show up in T4 first.



Max Lab Limited (A Wholly Owned Subsidiary of Max Healthcare Institute Ltd.)

Max Super Speciality Hospital, Saket (West Block), 1, Press Enclave Road, Saket, New Delhi - 110 017, Phone: +91-11-6611 5050 (CIN No.: U85100DL2021PLC381826)

🕻 Helpline No. 7982 100 200 🌐 www.maxlab.co.in 🛛 🔤 feedback@maxlab.co.in



Thyroid Profile

B2B7278926

Lab ID: Ref Doctor: Passport No: OP/IP No: Collection Date/Time: Receiving Date: Reporting Date:



TSH: 2.89 ulU/ml

Name:

Centre:

Age/Gender:

Max ID/Mobile:

METHOD: CHEMILUMINESCENCE

Thyroid Stimulating Hormone (TSH) or Thyrotropin, is hormone synthesized by Pituitary gland. It promotes the growth • NORMAL of thyroid cell and sustains and stimulates the hormonal secretion of T₃ and T₄. TSH is Increased in primary Hypothyroidism.



Thyroid disorders

Hypothyroidism: Caused by reduced production of thyroid hormones in your body, this leads to unintentional weight gain, fatigue, slow heart rate.

Hyperthyroidism: Caused by increased production of thyroid hormones in your body, this leads to unintentional weight loss, nervousness, rapid heart rate.

Risk Factors



Genetic: If your family has thyroid disease, you are also at risk. Additionally, patients of auto-immune diseases -- like Type-1 diabetes -- are also at risk.



Gender: Women are more prone to thyroid diseases as compared to men. Additionally, pregnant women are at a slightly higher risk.





Over-stressing slows down your thyroid function and is unhealthy. Get enough *sleep breathing techniques* and *meditation* to relax yourself. **Yoga postures** like *bow pose*, *bridge pose*, *camel pose*, *cobra pose* and *fish pose* have shown good results in thyroid patients.

Diet:Food items such as *yogurt,milk,nuts,berries* should be taken.**Reduce** the intake of *soy and soy products*.Avoid gluten and processed foods as much as possible.

Max Lab Limited (A Wholly Owned Subsidiary of Max Healthcare Institute Ltd.)

Max Super Speciality Hospital, Saket (West Block), 1, Press Enclave Road, Saket, New Delhi - 110 017, Phone: +91-11-6611 5050 (CIN No.: U85100DL2021PLC381826)

🕻 Helpline No. 7982 100 200 🛛 🜐 www.maxlab.co.in 🛛 🔤 feedback@maxlab.co.in



Thyroid Profile

Name: Age/Gender: Max ID/Mobile: Centre:



Dr Rashika Chand MBBS, M.D. (Pathology) UK MCI No. – 3951 Lab ID: Ref Doctor: Passport No: OP/IP No:



B2B7278926

Collection Date/Time:
Receiving Date:
Reporting Date:



Max Lab Limited (A Wholly Owned Subsidiary of Max Healthcare Institute Ltd.)

Max Super Speciality Hospital, Saket (West Block), 1, Press Enclave Road, Saket, New Delhi - 110 017, Phone: +91-11-6611 5050 (CIN No.: U85100DL2021PLC381826)

🕻 Helpline No. 7982 100 200 🌐 www.maxlab.co.in 🛛 🔤 feedback@maxlab.co.in



B2B7278926

Kidney And Electrolyte Profile

Name: Age/Gender: Max ID/Mobile: Centre:

Lab ID Ref Doctor Passport No: OP/IP No:

Collection Date/Time: Receiving Date: Reporting Date:



Kidney Function Tests

The kidneys regulate and maintain the constant optimal chemical composition of the blood by filtration, reabsorption and excretion. Renal profile test is useful for screening and diagnosing impaired kidney function. Serum Urea and Creatinine are the most commonly used way of assessing the excretory function of the kidneys, both of which increase in diminished kidney function.

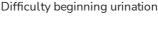
Sodium, potassium, chloride increase after intensive exercise, dehydration, excessive saline or steroid therapy. They decrease in gastrointestinal loss (e.g., vomiting, diarrhoea).

Bicarbonate is increased in poor gases exchange between lungs and blood (Pneumonia, Heart failure, lung destruction), and decreased in over ventilation, diabetes mellitus, renal failure etc.

Symptoms that may indicate a problem with your kidneys include:



High blood pressure





Blood in the urine



Painful urination



Frequent urges to urinate

Swelling of the hands and feet due to a buildup of fluids in the body

A single symptom may not mean something serious. However, when occurring simultaneously, these symptoms suggest that your kidneys aren't working properly. Kidney function tests can help determine the reason.

You may also need kidney function testing done if you have other conditions that can harm the kidneys, such as diabetes or high blood pressure. They can help doctors monitor these conditions.



Blood Urea: 13.7 mg/dL

METHOD: UREASE, UV

Urea is the nitrogenous waste product generated from protein breakdown. It is eliminated from the body almost exclusively by the kidneys in urine.



LOW HIGH NORMAL < 17 > 43 You: 13.7

Max Lab Limited (A Wholly Ow ned Sub idiary of Max Healthcare Institute Ltd.)

Max Super Speciality Hospital, Saket (West Block), 1, Press Enclave Road, Saket, New Delhi - 110 017, Phone: +91-11-6611 5050 (CIN No.: U85100DL2021PLC381826)

🕻 Helpline No. 7982 100 200 🌐 www.maxlab.co.in 🛛 🔤 feedback@maxlab.co.in



B2B7278926

LOW

Kidney And Electrolyte Profile



Blood Urea Nitrogen (BUN): 6.41

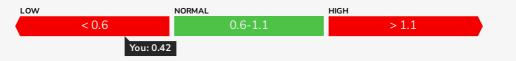
BUN (mg/dl) = Urea (mg/dl) / 2.1428. Its value depends upon the level of Blood Urea.



Serum Creatinine: 0.42 mg/dL

METHOD: ALKALINE PICRATE KINETIC

Creatinine is a waste product present in all body fluids and secretions, and is freely filtered by the kidney. It is produced **• LOW** each day and is related to muscle mass (and body weight). It is increased in diminished renal function.



BUN : Creatinine ratio: 15.26 Ratio

METHOD: CALCULATED

The ideal ratio of BUN to creatinine falls between 10-to-1 and 20-to-1. Having a ratio above this range could mean you • NORMAL may not be getting enough blood flow to your kidneys



Max Lab Limited (A Wholly Owned Subsidiary of Max Healthcare Institute Ltd.)

Max Super Speciality Hospital, Saket (West Block), 1, Press Enclave Road, Saket, New Delhi - 110 017, Phone: +91-11-6611 5050 (CIN No.: U85100DL2021PLC381826)

🕻 Helpline No. 7982 100 200 🌐 www.maxlab.co.in 🛛 🔤 feedback@maxlab.co.in



Kidney And Electrolyte Profile



Lab ID: Ref Doctor: Passport No: OP/IP No:

Collection Date/Time: Receiving Date: Reporting Date:

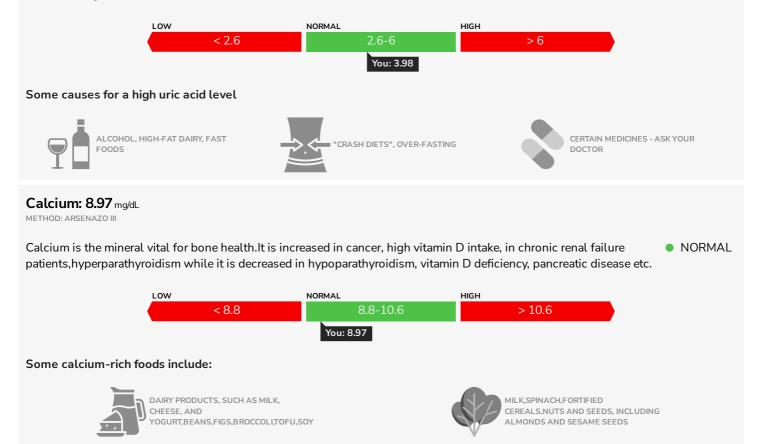
B2B7278926



Uric Acid: 3.98 mg/dL

METHOD: URICASE

Uric Acid is a breakdown product of genetic material present in cells. Most of the uric acid excreted is lost in the urine. • NORMAL Physiologically serum uric acid is increased after severe exercise, after fasting or a high fat diet. Pathologically is increased in gout, cancer, renal failure etc.



Before taking calcium supplements, talk to a doctor. Taking in too much calcium, an issue called hypercalcemia, can increase the risk of cardiovascular disease, kidney stones, and other serious health problems.

When a deficiency is severe or when supplements and dietary adjustments are not achieving sufficient results, a doctor may prescribe calcium supplements.

Max Lab Limited (A Wholly Owned Subsidiary of Max Healthcare Institute Ltd.)

Max Super Speciality Hospital, Saket (West Block), 1, Press Enclave Road, Saket, New Delhi - 110 017, Phone: +91-11-6611 5050 (CIN No.: U85100DL2021PLC381826)

🕻 Helpline No. 7982 100 200 🌐 www.maxlab.co.in 🛛 🔤 feedback@maxlab.co.in



Kidney And Electrolyte Profile

Name:

Age/Gender: Max ID/Mobile: Centre:

Lab ID. Ref Doctor: Passport No: OP/IP No:

Collection Date/Time: Receiving Date: Reporting Date:



Sodium: 139.4 mmol/L

METHOD: ISE INDIRECT



Sodium plays a key role in your body. It helps maintain normal blood pressure, supports the work of your nerves and muscles, and regulates your body's fluid balance.

Both dehydration and retention of excess water in the body causes abnormal levels of sodium. During athletic activity, your body loses sodium through your sweat.

Foods rich in sodium





Phosphorus: 3.15 mg/dL

METHOD: PHOSPHOMOLYBDATE-UV

Potassium: 4.21 mmol/L METHOD: ISE INDIRECT

> 3.5 5.1 You

Eating potassium-rich foods removes excess sodium from the body thus ensuring that your blood pressure doesn't become too high.

Food sources of potassium





MILK AND DAIRY PRODUCTS

FRUITS (APRICOTS, BANANAS CITRUS FRUITS)



B2B7278926



Chloride helps move fluids in and out of cells in your body. It's also an essential component of digestive juices.

Food sources of chloride





Inorganic phosphorus is a major component of bone and plays an important role in the structural support of the body. • NORMAL They are involved in regulation of metabolism of proteins, fats, and carbohydrates, and are excreted by kidneys. Increased levels are seen in bone tumors, vitamin D intoxication, healing fractures, renal failure, hyperparathyroidism etc.



Max Lab Limited (A Wholly Owned Subsidiary of Max Healthcare Institute Ltd.)

Max Super Speciality Hospital, Saket (West Block), 1, Press Enclave Road, Saket, New Delhi - 110 017, Phone: +91-11-6611 5050 (CIN No.: U85100DL2021PLC381826)

🕻 Helpline No. 7982 100 200 🌐 www.maxlab.co.in 🛛 🔤 feedback@maxlab.co.in



Kidney And Electrolyte Profile

Name: Age/Gender: Max ID/Mobile: Centre: Lab ID: Ref Doctor: Passport No: OP/IP No: Collection Date/Time: Receiving Date: Reporting Date:



Tips



Your kidneys can be ill even if you're fine. Your kidneys can have a disease but your body might not show any effects of that.



Your BP (blood pressure) is an important factor for the health of your kidneys. Your doctor may check your BP - high BP for a long time can damage your kidneys.

B2B7278926

Lalik.

Dr Rashika Chand MBBS, M.D. (Pathology) UK MCI No. – 3951

Max Lab Limited (A Wholly Owned Subsidiary of Max Healthcare Institute Ltd.)

Max Super Speciality Hospital, Saket (West Block), 1, Press Enclave Road, Saket, New Delhi - 110 017, Phone: +91-11-6611 5050 (CIN No.: U85100DL2021PLC381826)

🕻 Helpline No. 7982 100 200 🌐 www.maxlab.co.in 🛛 🔤 feedback@maxlab.co.in



All Other Tests

B2B7278926

Name:Lab ID:Collection Date/Time:Age/Gender:Ref Doctor:Receiving Date:Max ID/Mobile:Passport No:Reporting Date:Centre:OP/IP No:Centre:

All Other Tests

Find your remaining tests below

	Normal (N)	low (L)	Borderline (BL)	● High (H)	No Ref Range
Test Name	Result	R	ange		
eGFR by MDRD	173.76 ml/min/1.73 m²	-			
eGFR by CKD EPI 2021	132.37	-			

falik.

Dr Rashika Chand MBBS, M.D. (Pathology) UK MCI No. – 3951

Max Lab Limited (A Wholly Owned Subsidiary of Max Healthcare Institute Ltd.)

Max Super Speciality Hospital, Saket (West Block), 1, Press Enclave Road, Saket, New Delhi - 110 017, Phone: +91-11-6611 5050 (CIN No.: U85100DL2021PLC381826)

🕻 Helpline No. 7982 100 200 🌐 www.maxlab.co.in 🛛 🔤 feedback@maxlab.co.in